





Weekly influenza overview

Week 01/2021 (04 January–10 January 2021)

- Influenza activity remained at interseasonal levels.
- Of 872 specimens tested for influenza in week 01/2021, from patients presenting with ILI or ARI symptoms to sentinel primary healthcare sites, none were positive for an influenza virus.
- Influenza viruses were detected sporadically from non-sentinel sources (such as
 hospitals, schools, primary care facilities not involved in sentinel surveillance, or
 nursing homes and other institutions). Both influenza type A and type B viruses were
 detected.
- There were no hospitalized laboratory-confirmed influenza cases reported for week 01/2021.
- The influenza season in the European Region has usually been designated as having started by this point in the year but, despite widespread and regular testing for influenza, reported influenza activity still remains at a very low level. The novel coronavirus disease 2019 (COVID-19) pandemic has affected healthcare seeking behaviours, healthcare provision, and testing practices and capacities in countries and areas of the European Region, which have negatively impacted on the reporting of influenza epidemiologic and virologic data during the 2020-2021 season. Due to the COVID-19 pandemic, the influenza data we present will need to be interpreted with caution, notably in terms of seasonal patterns.

Other news

The World Health Organization categorized COVID-19 as a pandemic on 11 March 2020. For more information about the situation in the WHO European Region visit:

WHO website: https://www.who.int/emergencies/diseases/novel-coronavirus-2019

• ECDC website: https://www.ecdc.europa.eu/en/novel-coronavirus-china

Qualitative indicators

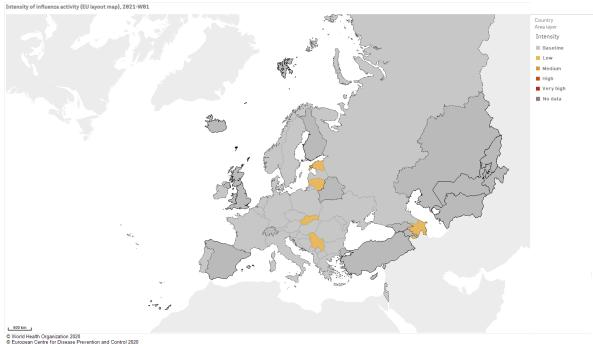
Of 36 countries and areas that reported on the intensity of activity indicator, 31 reported activity at baseline levels, and 5 (Azerbaijan, Estonia, Lithuania, Serbia and Slovakia) reported low intensity for week 01/2021 (Fig. 1).

Of 37 countries and areas that reported on geographic spread, 32 reported no activity and 5 (Azerbaijan, Denmark, Lithuania, Portugal and Slovakia) reported sporadic spread for week 01/2021 (Fig. 2).

Please note:

- 1. Assessment of the intensity of activity indicator includes consideration of ILI or ARI rates. These ILI or ARI rates might be driven by respiratory infections other than influenza, including SARS-CoV-2, leading to observed increases in the absence of influenza detections.
- 2. Assessment of intensity and geographic spread indicators includes consideration of sentinel and non-sentinel influenza virus detection data. Non-sentinel influenza virus detections, often higher, might translate into reporting of elevated geographic spread even in the absence of sentinel detections.





[©] European Centre for Disease Prevention and Control 2020
Reproduction is authorised, provided the source is acknowledged

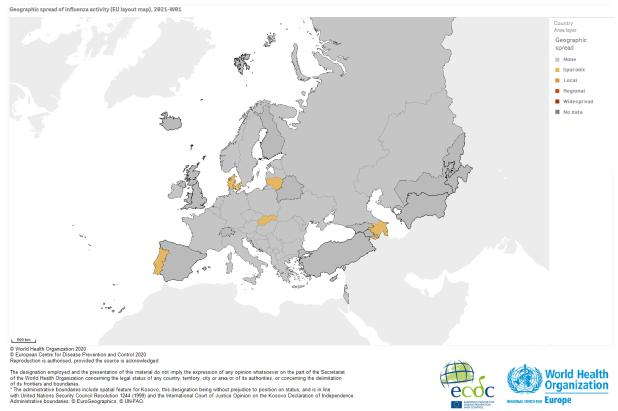




The designation employed and the presentation of this material do not imply the expression of any opinion whatsoever on the part of the Secretariat of the World Health Organization concerning the legal status of any country, territory, city or area or of its authorities, or concerning the delimitation

^{*} The administrative boundaries include spatial feature for Kosovo, this designation being without prejudice to position on status, and is in line with United Nations Security Council Resolution 1244 (1999) and the International Court of Justice Opinion on the Kosovo Declaration of Independence





For interactive maps of influenza intensity and geographic spread, see the Flu News Europe website.

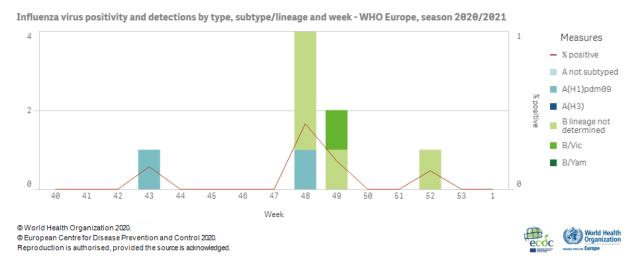
2020-2021 season overview

- For the Region as a whole, influenza activity has been at baseline level since the start of the season.
- In total, 434 specimens have tested positive for influenza viruses, 8 from sentinel sources and 426 from non-sentinel sources, with type A (both subtypes) and type B (both lineages) viruses being detected.
- Since the start of the season, few hospitalized laboratory-confirmed influenza cases have been reported: 10 from ICUs (9 infected with type A viruses and 1 with type B); 3 cases (all type B viruses) in wards outside ICUs with 1 fatality; and four from severe acute respiratory infection (SARI)-based surveillance (3 infected with type B viruses and 1 with type A).
- WHO has published <u>recommendations</u> for the composition of influenza vaccines to be used in the 2020–2021 northern hemisphere season. Based on these recommendations, the influenza A(H1N1)pdm09, A(H3N2) and B/Victoria-lineage virus components should be updated compared to the 2019–2020 influenza vaccine.

Influenza positivity

As of week 01/2021, for the European Region, influenza virus positivity in sentinel specimens remained below the epidemic threshold, which is set at 10% (Fig. 3.).

Fig. 3. Influenza virus detections in sentinel-source specimens by type and subtype, and week for weeks 40/2020-01/2021



External data sources

Mortality monitoring: Overall pooled estimates of all-cause mortality for 27 countries or regions participating in the <u>EuroMOMO</u> project showed a very substantial increase in excess all-cause mortality, while other countries see normal mortality levels.

Increased excess all-cause mortality was seen primarily among persons aged 45 years and older.

Primary care data

Viruses detected in sentinel-source specimens (ILI and ARI)

For week 01/2021, of 872 sentinel specimens tested for influenza viruses, none were positive. Since the start of the season, of 14 004 sentinel-source specimens that have been tested for influenza viruses, 8 were positive: 2 type A and 6 type B viruses (Table 1).

Details of the distribution of viruses detected in non-sentinel-source specimens are presented in the <u>Virus characteristics</u> section.

Table 1. Influenza virus detections in sentinel-source specimens by type and subtype for week 01/2021 and cumulatively for the influenza season 2020-2021

	Current Week (01)		Influenza Season 2020-2021	
Virus type and subtype	Number	%a	Number	0∕₀a
Influenza A	0	-	2	25.0
A(H1)pdm09	0	-	2	100
A(H3)	0	-	0	-
A not subtyped	0	-	0	-
Influenza B	0	-	6	75.0
B/Victoria lineage	0	-	1	100
B/Yamagata lineage	0	-	0	-
Unknown lineage	0	-	5	-
Total detections (total tested)	0 (872)	-	8 (14 004)	<1

^a For influenza type percentage calculations, the denominator is total detections; for subtype and lineage, it is total influenza A subtyped and total influenza B lineage determined, respectively; for total detections, it is total tested.

External data sources

<u>Influenzanet</u> collects weekly data on symptoms in the general community from different participating countries across the EU/EEA. For week 01/2021, data reported from 8 countries representing between 64 and 8 091 active participants were included, for a total of 28 055 participants.

ILI activity: France, Germany, Italy, Portugal, and Spain reported between 0 and 5 cases per 1 000 active participants, Denmark and the UK reported between 5 and 10 cases per 1 000 active participants and Switzerland reported between 10 and 15 cases per 1 000 active participants.

Activity is low (below the first quartile of historical data for this week).

COVID-19 activity: France and Switzerland have reported between 15 and 20 possible cases per 1 000 weekly participants, Portugal and Spain have reported between 20 and 25 possible cases per 1 000 weekly participants, Italy has reported between 25 and 30 possible cases per 1 000 weekly participants and UK has reported between 35 and 40 possible cases per 1 000 weekly participants.

Hospital surveillance

A subset of countries and areas monitor severe disease related to influenza virus infection by surveillance of 1) hospitalized laboratory-confirmed influenza cases in ICUs or other wards, or 2) severe acute respiratory infection (SARI; mainly in the eastern part of the Region).

Laboratory-confirmed hospitalized cases

1.1) Hospitalized laboratory-confirmed influenza cases – ICUs

There were no hospitalized laboratory-confirmed influenza cases in ICUs reported for week 01/2021.

Since the start of the season, there have been 10 hospitalized laboratory-confirmed influenza cases in ICUs (9 infected with type A viruses and 1 with type B) reported by Ukraine (n = 2) and the UK (n = 8). At the time of the latest reports all cases were non-fatal.

1.2) Hospitalized laboratory-confirmed influenza cases – other wards

There were no laboratory-confirmed influenza cases in wards outside ICUs reported for week 01/2021.

Since the start of the season, there have been three laboratory-confirmed influenza cases (all type B viruses) in wards outside ICUs reported: two cases were in patients aged 15-64 years (both from Ukraine) and 1 case, which was fatal, in a patient over 65 years old (from Czechia).

Severe acute respiratory infection (SARI)-based hospital surveillance

For week 01/2021, 483 SARI cases were reported by 6 countries or areas. Of 13 specimens tested for influenza viruses, none were positive.

For the season to date, 12 countries and areas (Armenia, Azerbaijan, Belarus, Bosnia and Herzegovina, Georgia, Kazakhstan, Kosovo (in accordance with UN Security Council resolution 1244 (1999)), Republic of Moldova, Russian Federation, Serbia, Ukraine and Uzbekistan) have reported 11 195 SARI cases and 1 542 were tested for influenza viruses. Just four specimens from Ukraine, in week 48/2020, have tested positive to date (3 were type B viruses and 1 was type A).

Virus characteristics

Details of the distribution of viruses detected in sentinel-source specimens can be found in the <u>Primary care data</u> section.

Non-sentinel virologic data

For week 01/2021, 19 of 16 376 non-sentinel specimens from sources (such as hospitals, schools, primary care facilities not involved in sentinel surveillance, or nursing homes and other institutions) tested positive for an influenza virus: 10 were type A and 9 were type B (Table 2. Influenza virus detections in non-sentinel source specimens by type and subtype, week 01/2021 and cumulatively for the influenza season 2020-2021).

Since the beginning of the season, 426 of 207 447 non-sentinel specimens tested positive for influenza viruses; 212 (49.8%) were type A and 214 (50.2%) type B. Of 41 subtyped A viruses, 10 (24.4%) were A(H1)pdm09 and 31 (75.6%) were A(H3). Of 214 type B viruses, only 5 were ascribed to a lineage: 4 B/Victoria and 1 B/Yamagata.

Table 2. Influenza virus detections in non-sentinel source specimens by type and subtype, week 01/2021 and cumulatively for the influenza season 2020-2021

	Current Week (01)		Influenza Season 2020-2021	
Virus type and subtype	Number	%a	Number	0∕oa
Influenza A	10	52.6	212	49.8
A(H1)pdm09	0	-	10	24.4
A(H3)	1	100.0	31	75.6
A not subtyped	9	-	171	-
Influenza B	9	47.4	214	50.2
B/Victoria lineage	1	-	4	80.0
B/Yamagata lineage	0	-	1	20.0
Unknown lineage	8	-	209	-
Total detections (total tested)	19 (16 376)	-	426 (207 447)	-

^a For type percentage calculations, the denominator is total detections; for subtype and lineage, it is total influenza A subtyped and total influenza B lineage determined, respectively; as not all countries have a true non-sentinel testing denominator, no percentage calculations for total tested are shown.

Genetic characterization

No virus characterization data for viruses detected in weeks 40/2020-01/2021 have been reported.

Note: It is essential that reporting laboratories submit any data they have generated to GISAID (and thereby TESSy) as soon as possible, together with sharing influenza-positive samples with WHO CC, London for more detailed characterization.

A summary of genetic characterisation data relating to the 2019/20 season can be found in the Flu News Europe report for <u>week 20/2020</u>.

Antiviral susceptibility of seasonal influenza viruses

For week 01/2021 and since the beginning of the season, no influenza viruses were tested for susceptibility to neuraminidase inhibitors.

Vaccine

Available vaccines in Europe

https://www.ecdc.europa.eu/en/seasonal-influenza/prevention-and-control/vaccines/types-of-seasonal-influenza-vaccine

Vaccine composition

On 28 February 2020, WHO published recommendations for the components of influenza vaccines for use in the **2020–2021 northern hemisphere influenza season**.

Egg-based vaccines should contain the following:

- an A/Guangdong-Maonan/SWL1536/2019 (H1N1)pdm09-like virus (Clade 6B.1A5A);
- an A/Hong Kong/2671/2019 (H3N2)-like virus (Clade 3C.2a1b+T135K-B);
- a B/Washington/02/2019 (B/Victoria lineage)-like virus (Clade 1A(Δ3)B); and
- a B/Phuket/3073/2013 (B/Yamagata lineage)-like virus (Clade 3).

Cell- or recombinant-based vaccines should contain the following:

- an A/Hawaii/70/2019 (H1N1)pdm09-like virus (Clade 6B.1A5A);
- an A/Hong Kong/45/2019 (H3N2)-like virus (Clade 3C.2a1b+T135K-B);
- a B/Washington/02/2019 (B/Victoria lineage)-like virus (Clade 1A(Δ3)B); and
- a B/Phuket/3073/2013 (B/Yamagata lineage)-like virus (Clade 3).

It is recommended that the influenza B virus component of **both trivalent vaccine types** for use in the 2020–2021 northern hemisphere influenza season should be a B/Washington/02/2019-like virus of the B/Victoria-lineage.

The <u>full report</u> and <u>Frequently Asked Questions</u> for the 28 February 2020 decision are available on the WHO website.

Based on WHO published recommendations on 25 September 2020, the composition of influenza vaccines for use in the **2021 southern hemisphere influenza season** will contain the following:

Egg-based Vaccines

- an A/Victoria/2570/2019 (H1N1)pdm09-like virus;
- an A/Hong Kong/2671/2019 (H3N2)-like virus;
- a B/Washington/02/2019 (B/Victoria lineage)-like virus; and
- a B/Phuket/3073/2013 (B/Yamagata lineage)-like virus.

Cell- or recombinant-based Vaccines

- an A/Wisconsin/588/2019 (H1N1)pdm09-like virus;
- an A/Hong Kong/45/2019 (H3N2)-like virus;
- a B/Washington/02/2019 (B/Victoria lineage)-like virus; and
- a B/Phuket/3073/2013 (B/Yamagata lineage)-like virus.

It is recommended that the influenza B virus component of **both trivalent vaccine types** for use in the 2021 southern hemisphere influenza season should be a B/Washington/02/2019-like virus of the B/Victoria-lineage.

The full report is published <u>here</u>.

This weekly update was prepared by an editorial team at the European Centre for Disease Prevention and Control (Cornelia Adlhoch, Lisa Ferland, Favelle Lamb, Andrew Amato-Gauci and Angeliki Melidou) and the WHO Regional Office for Europe (Piers Mook, Richard Pebody and Miriam Sneiderman). It was reviewed by experts from the network (Adam Meijer, National Institute for Public Health and the Environment (RIVM), the Netherlands); Rod Daniels and John McCauley, WHO Collaborating Centre for Reference and Research on Influenza, Francis Crick Institute, United Kingdom.

Maps and commentary do not represent a statement on the legal or border status of the countries and territories shown.

All data are up to date on the day of publication. Past this date, however, published data should not be used for longitudinal comparisons, as countries retrospectively update their databases.

The WHO Regional Office for Europe is responsible for the accuracy of the Russian translation.

Suggested citation:

European Centre for Disease Prevention and Control/WHO Regional Office for Europe. Flu News Europe, Joint ECDC–WHO weekly influenza update, week 01/2021.

Tables and figures should be referenced:

European Centre for Disease Prevention and Control/WHO Regional Office for Europe. Flu News Europe, Joint ECDC–WHO weekly influenza update, week 01/2021.

- © World Health Organization 2021.
- © European Centre for Disease Prevention and Control 2021.

Reproduction is authorized, provided the source is acknowledged.